



www.SchaeferYachts.ca



# SOLUTIONS

416.907.9046

. des

1 ser

375

© 00

www.YachtSolutions.ca info@theyachtsolution.com @yacht\_solutions

YACHT Solutions



@theyachtsolution (in)YACHT Solutions





# MODEL YEAR 2026



## **KEY FEATURES**

- Luxurious Captain Seat with Isotta Leather-Wrapped Steering Wheel
- Advanced helm station with Volvo Penta Glass Cockpit System

   Links effortlessly with your smartphone or tablet via Built-In WiFi
- Cozy interior with 1.90m headroom and exclusive internal walkway with access to the bow of the vessel
- A deluxe head, gourmet-ready station and a gorgeous suite layout provides plenty of space to entertain up to 14 guests and sleeps 4.
- Two large retractable balconies at the stern allow for incredible added space and a luxurious seating area for you and your guests.





# STANDARD PROPULSION

Triple Mercury Verado® V8-300HP



**FUEL CAPACITY (Inboard/Outboard)** 700 L (184 gal) / 1050 L (277 gal)



#### LENGTH OVERALL 37'6" / 11.43 m with integral swim platform

**BEAM** 12′/3.65 m



**DRAFT** 2' 8" / 0.82 m

**DRY WEIGHT** 17,400 lbs / 7,900 kg



DEADRISE



WATER CAPACITY 300 L / 79 gal

HOLDING TANK 100 L / 26.4 gal



PASSENGER CAPACITY (DAY)



PASSENGER CAPACITY (NIGHT)



# **STANDARD EQUIPMENT**

### CONSTRUCTION

- Vacuum infused hull
- GRP with PVC foam coated hull, deck and superstructure
- Structural chassi with girder and floor plate
- Isophtalic gelcoat
- Estervynil resin skin coat
- All deck hardware produced in 316L stainless steel
- Certified tinned wires

## COCKPIT

- Electric hard top with retractable sunroof
- Glass windshield with wipers and side walkthrough to bow
- Gourmet station with sink, faucet, storage space and trash bin
- 2 x Hydraulic side balconies
- 2 x Electric side widows for cross ventilation and mooring
- LED courtesy lights
- LED lights in hardtop
- LED accent lights
- Anchor light
- Navigation lights

## **HELM STATION**

- Stainless steel and leather marine steering wheel
- Helm seat for two persons with flip up bolsters
- Engine control display
- Light switches
- Bilge pump, exhaust controls switches
- Horn
- Compass

## SWIM PLATFORM

- Stainless steel swim ladder with hand grip
- Aft shower

## BOW

- Chaise with armrests and cup holders
- Stainless Steel Rail on Gunwale
- Stainless steel U-bolt for anchor chain
- Anchor locker, ropes and fender storage
- Anchor wash-down

#### CABIN

- Lacquered furniture with shelves and drawers
- Convertible Sofa/bed (v-berth)
- Mid-ship double bed berth with filler cushion
- AC/DC main breaker panel
- Bow ventilation/escape hatch
- Ventilation portholes
- Galley with sink and fridge
- LED lights
- Carpet

#### HEAD

- Vessel sink and faucet
- Trash bin
- Mirror with storage
- Electric toilet with macerator
- Towel hanger
- Liquid soap dispenser
- Shower with glass enclosure
- Holding tank

## LIGHTS

• 12V LED Lights

## MOORING

• 6 x Stainless Steel Cleats

## **ENGINE ROOM**

### **BILGE PUMPS**

- 2 x 2000GPH 12V bilge pumps
  - with automatic and manual activation
- Flood alarm system

## **ELECTRICAL SYSTEM**

- 12V DC circuit breaker panel located inside cabin
- Main switches located in the cabin
- Fuse box
- Charge distributor

## **FUEL SYSTEM**

- 3 x fuel tanks of 345 liters (91 gal) each - Total of 1035 liters (273 gal), for outboard version
- 2 x fuel tanks of 345 liters (91 gal) eac - Total of 700 liters (182 gal), for inboard version

## FRESH WATER SYSTEM

- Fresh water tank with 282 liters (74.5 Gal) capacity
- Fresh water cap located on deck
- Fresh water pump and filter
- Cold water system for head (hot water system optional)
- Fresh water system for head, cockpit sink and shower

## **OTHER EQUIPMENT**

- 50 / 60A Galvanic
- Isolator Soundproofing
- Exhaust fans
- FIREBOY Automatic fire suppression system





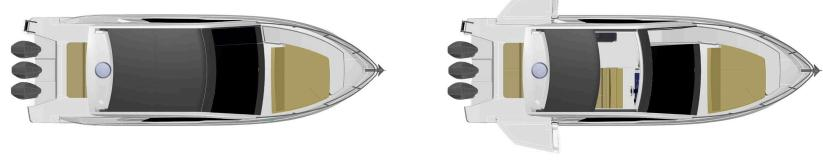






SIDE PROFILE - PLATFORMS CLOSED

**SIDE PROFILE - PLATFORMS OPEN** 

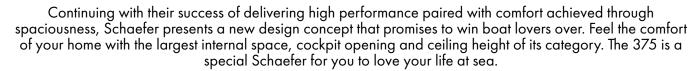


**TOP VIEW - CLOSED** 

**TOP VIEW - OPEN/RECTRACTED** 






















































Creating more than 600 direct jobs in Brazil with a vertically integrated production process, Schaefer Yachts guarantees a timely delivery of your boat while attaining the highest quality standards.

With one of the biggest machining equipment of the Americas, Schaefer Yachts CNC guarantees the accuracy in the production of all parts involved in the project.

All parts are produced by a vacuum infusion process resulting in lightweight and sturdy vessels that provide a more comfortable, safe and economical journey.

With its own in-house woodwork, Schaefer Yachts found the solution to bring the finish and refinement desired in our boats.





# YACHT Solutions | 416.907.9046 | yachtsolutions.ca







## **5-AXIS CNC MACHINE**

The new product development center is equipped with a 5-axis CNC, the only one in the Brazilian nautical market, it is able to machine molds up to 75 feet from a single block with the highest standards of quality, accuracy, and finish. A unique construction process, one of the most modern in the world, places Schaefer Yachts in the lead of the production of recreational boats in South America.

## VACUUM INFUSION PROCESS

All parts of each vessel from 36 to 83 feet are produced by vacuum infusion system, resulting in lighter more economical and robust vessels, providing more comfort and safety for its navigation.





# YACHT Solutions | 416.907.9046 | yachtsolutions.ca

